



of the Champions

The way

JANUARY 25/28 2024 50CFH HANG





ionship.com w.f4cham

OK Junior – OKN Junior - Race Director Events' Notes

Reading of


TATUUS CUIBE PONTO VEGA LECONT SPORCO





Super Master Series Rd.1-2024







Lenght m.1200 – Pole Position : Left



THE OFFICIALS DURING THE EVENT



Chairman of the Panel – Mr. Oronzo Di Bari

Technical Delegate

Mr. Giuseppe Nunziante Mr. Mario Pacella

Race Control

Mr . Marco Carlino Mr . Alessandro Ferrari



OK Junior - OKN Junior Race Distance

Heats 14 Laps

Prefinal 17 Laps

Final 17 Laps







You must use <u>YOUR</u> Transponder during <u>each session</u>!! (Practice, Warm up, Heats and Races)



PRE GRID ENTRY

FIA KARTING -General Prescriptions-Art.2.19. RDSS Karting ACI – Art.17.F- Access to the "Pre-Grid" will end five (5) minutes before the time scheduled for the start of the Race. Any kart which has not taken its position on the "Pre-Grid" at that moment shall not be allowed to do so.



QUALIFYING PRACTICE SESSIONS

In accordance to the timing, 1 Qualifying Practice session is scheduled. (06 MINUTES)

If a Driver stops in the Repairs Area or in the Servicing Park, it will be <u>final</u>. He/she shall not be allowed to start again.

Race Pre-Grid Exit





White Line is the Limit for the start out of the pre-grid Mechanic Help



Art.2.19 Starting Grid – FIA Karting -General Prescriptions 2024 OKJunior Category

9b) If a Driver starts from the "Repair Area" after the intervention of a Mechanic, and If the Race Director believes no sufficient time to join the formation is available prior to the start being given, he will be authorised to do so only on the orders of the Race Director, and he will take the start from the back of the formation, following the start being given according to the starting procedure defined within this Article. Any driver starting from the "Repair Area" will be considered to be on the lead lap, assuming he/she is able to leave the "Repair Area" before the leader crosses the Start/Finish line for the completion of the first racing lap

9c) Should the Driver fail to leave the "Repair Area" to join the track within this time frame, he will only be allowed to attempt a restart within the completion of the second racing lap by the last – positioned Driver, after which no restart attempt will be allowed, and the driver will be scored as "DNS". Should the Driver be able to join the track under the provision of this Article, he will be scored as being a lap down on the leader

9d). The provisions of Article 2.19.9 c. of these General Prescriptions are applicable to all phases of the Competition, except for the Final Phase, in which a Driver will not be allowed to restart.

FIA KARTING - Art.2.14 General Safety



RDSS Karting 2024 – Art.18 - OKNJunior

Pushers are not allowed to help Drivers once they have crossed the line established at the exit of the "Pre-Grid". This line is to be drawn at a distance of 15m minimum, from the first position pre-grid start box.

The Official in charge of the "Pre-Grid" may, at any time, intervene to stop a pusher from pushing a kart for safety reasons, such as incoming traffic." All karts of the "Group 2" and "Group 1" categories, as defined by the CIK-FIA Technical Regulations shall be subject to the following regulation:

- If the kart is to stop on track for any reason, the Driver shall only have a singular attempt to restart, after which the kart is to be moved in a safe location.

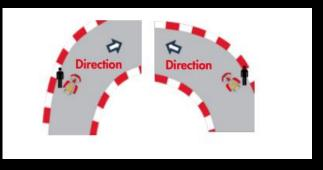
- In any case, the restart attempt must be done outside of the racing line, and must further respect the following principles:



- RESTART ATTEMPT ON A STRAIGHT SECTION: Push restart attempt to be done with the Driver physically positioned to the side of the kart that is OPPOSITE to the racing line.



- RESTART ATTEMPT IN A TURN: Push restart attempt to be done with the Driver physically positioned to the LEFT of the kart, for right-hand turns, and to the RIGHT of the kart, for left hand turns.



Failure to comply with this rule will result in a penalty imposed by the Stewards, which may lead to the disqualification from the race where this rule was violated or any other penalties under Article 12.4 of the Code, and RDSS karting ACI (OKN Junior). This penalty is not subject to appeal



During Formation Lap



• → No zigzag driving behavior for warm up of tyres from the RED LINE to the Starting Area





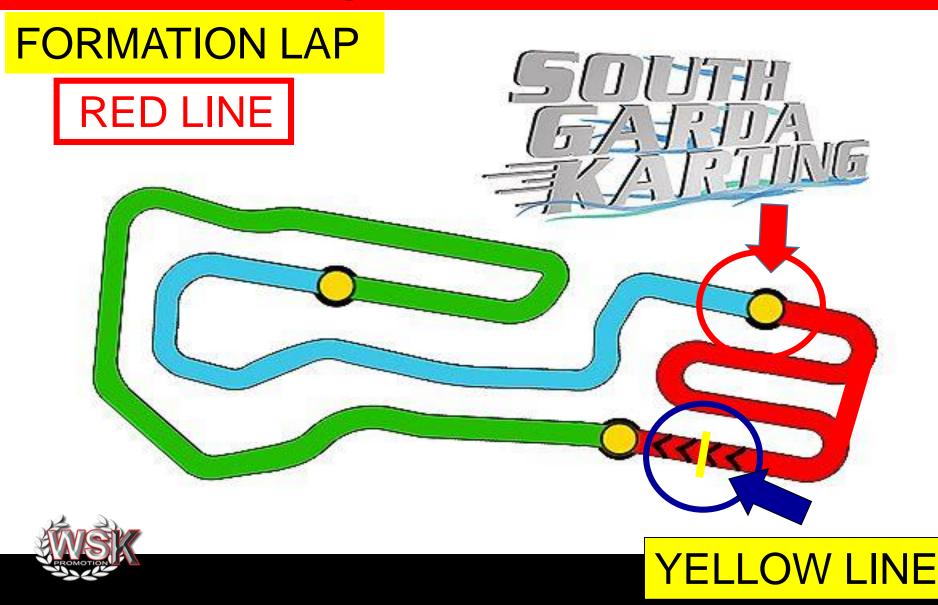
INFORMATION Sporting Regulation

• If a Driver starts from the Assembly Area after the intervention of a Mechanic, he will take the start from the back of the formation , irrispective of the number of the Formation Laps .

(FIA Karting - General Prescriptions)

(ACI Sporting Regulation RDSS – Norme Generali)

It's forbidden to overtake from Red Line to Starting Line –Yellow Line



FORMATION LAP

SODAN





NO TYRE WARMING FROM THIS POINT

SLOW SPEED II

FORMATION LAP



FIMC

SPEED H






STARTING PROCEDURE




















Starting Line

N.2 Pole Position

N.1 Jump Start Penalty 05 sec.







Starting Line

N.2 Pole Position

N.1 Jump Start Penalty 03 or 10 sec.



STARTING PROCEDURE

Only when the lights are OFF you can move out of the lines

START

STARTING PROCEDURE





Time penalty-Starting procedure


For driving out of the start corridor before the lights have been switched off

Penalty of 03 seconds for partly crossing the corridor

Penalty of 05 seconds for completely fetting out of the corridor
(10 seconds penalty for OKN Junior – RDSS Karting 2024)



Additional Formation Lap







SOUTH GARDA SARTING

REPAIR AREA IN



0

_

REPAIR AREA



REPAIR AREA OUT



NEUTRALISATION DURING A HEAT / RACE



NEUTRALISATION DURING A HEAT / RACE






ONE SINGLE LINE BEHIND THE LEADER SLOW SPEED NO OVERTAKE



YELLOW FLAG IMMOBILE 1 LAP TO RESTART

GREEN FLAG OVERTAKE AFTER CROSS THE FINISH LINE









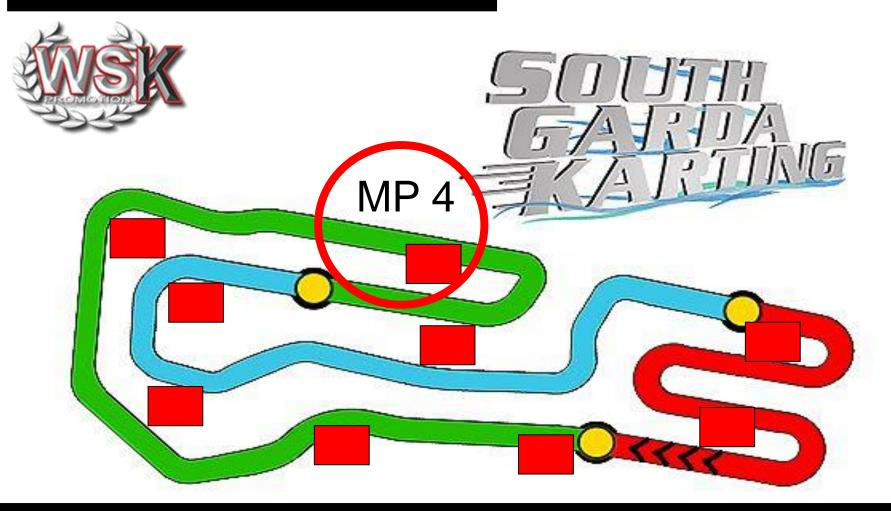
h) Each lap completed during the neutralisation will be counted as a racing lap.

i) If the race finishes during the neutralisation, the karts will take the chequered flag as usual, without being allowed to overtake.



RED FLAG





With slow speed back to the Servicing Parc or near MP n. 4 and STOP

FLAGS & INFORMATION



FRONT FAIRING







FRONT FAIRING

The black flag with an orange disc will not be shown to a driver if his front fairing is no longer in the correct position.

If the judge of fact reports that the front fairing on one or more karts was no longer in the correct position when the "black and white chequered flag" was waved and the kart(s) concerned crossed the finish line, a time penalty of <u>05 seconds(03 seconds for OKN Junior)</u> will be imposed on the driver(s) concerned.

This time penalty is not susceptible to appeal.





NO PRIVATE ON BOARD CAMERA

WW.racingsteps.com

On kart and on the helmet is forbidden



UNDER INVESTIGATION


- If the driver no respect the Sporting Regulation
- If the driver have caused a collision
- If the driver don't respect flag signalling

The Race Control show the panel **UNDER INVESTIGATION**





• DURING PREFINAL & FINAL DRIVER LAPPED OR BEFORE LAPPED






OVERTAKING IS FORBIDDEN IN THIS AREA – Yellow / Green





SHOWS ONLY ONCE AND THE DRIVER MUST TO THE REPAIR IMMEDIATELY !



164



• In the case of a "WET RACE", the choice of tyres will be left to the appreciation of the Drivers; The Race Director reserving the right to use the Black Flag if the deems that a Driver's kart is fitted with the wrong set of tyres and that the Driver is too slow and dangerous for other Drivers. The use of "SLICK" tyres is therefore mandatory in any other case.







Only for the Final, starting grid on track Kart, Driver and Mechanic



We wish you a very good weekend